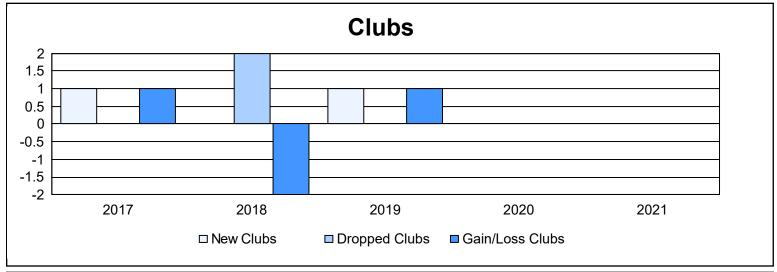
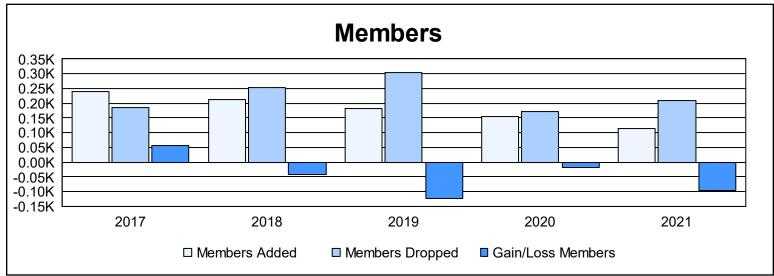
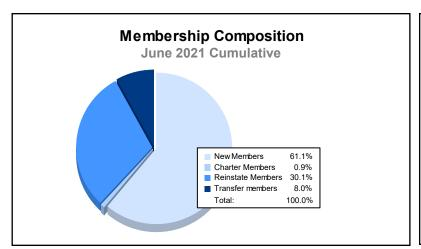
District 33 K

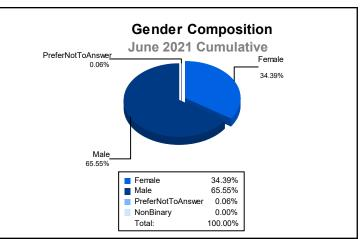
As of June 2021 Cumulative

Year	New Clubs	Dropped Clubs	Gain/ Loss Clubs	New Members	Charter Members	Reinstate Members	Transfer Members	Total Member Added	Total Members Dropped	Gain/ Loss Members
2016-2017	1	0	1	196	22	11	12	241	185	56
2017-2018	0	2	-2	185	2	15	11	213	254	-41
2018-2019	1	0	1	144	23	6	8	181	305	-124
2019-2020	0	0	0	132	3	9	12	156	173	-17
2020-2021	0	0	0	69	1	34	9	113	209	-96
Average	0	0	0	145	10	15	10	181	225	-44









MBR0065 Page 2 of 2 11/15/2021 2:32:09AM